

#### MOBILE HOME SPECIFICATIONS

#### <u>Roof</u>

Black EPDM on piece rubber roof Black Roof Trims / Black Fasias 100mm insulation between roof joists

#### Walls

70mm thick insulated COMPOSITE WOOD External Finish : Light Grey woodgrain Internal finish : Light Grey woodgrain

## Corner Posts and Joiners Black outside / Black inside

Windows and Doors PVC u in Black woodgrain out/white inside Double Glazed : 4mm Toughened Low E glass/argon fill Black Cills Internal blinds within sealed units

#### **Floor**

43mm insulated chipboard sub floor Laminated finished floor TBC

#### **Base Frame**

150x45mm C24 timber frame supported on concrete posts. Room raised off ground level by 200mm, with Black skirting scribed all round the base.

# Electrics - see quote for full details 18<sup>th</sup> edition fuse board

LED downlighters White flush double sockets White light switches All electrics carried out by approved contractors, and tested with EIC.

Composite Garden Buildings Client Job Number 4w2w

Site address 6420 x 3320 Annexe

#### title

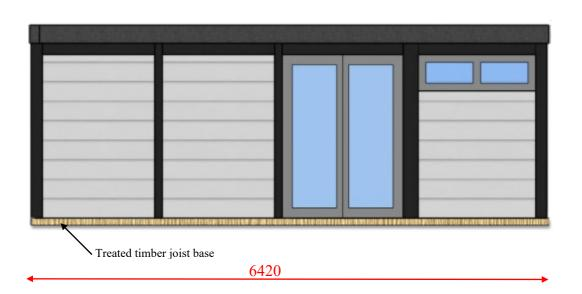
### Proposed Mobile Home CONCEPT VIEW

Client approval

Date



Scale	1to50	Dwg. Size	A3
Dwg. No.	4w2w/01/A	Date	08 / 2023
Dwg by	D Price		



### **Proposed Front Elevation**

3320

**Proposed Left Side Elevation** 

的复数形式的复数形式	北京学校学校学校学校学校学校

Treated timber joist base

**Proposed Rear Elevation** 

**Proposed Right Side Elevation** 



#### **MOBILE HOME SPECIFICATIONS**

#### <u>Roof</u>

Black EPDM on piece rubber roof Black Roof Trims / Black Fasias 100mm insulation between roof joists

#### <u>Walls</u>

70mm thick insulated COMPOSITE WOOD External Finish : Light Grey woodgrain Internal finish : Light Grey woodgrain

#### Corner Posts and Joiners Black outside / Black inside

#### Windows and Doors

PVC u in Black woodgrain out/white inside Double Glazed : 4mm Toughened Low E glass/argon fill Black Cills Internal blinds within sealed units

#### <u>Floor</u>

43mm insulated chipboard sub floor Laminated finished floor TBC

#### <u>Base Frame</u>

150x45mm C24 timber frame supported on concrete posts. Room raised off ground level by 200mm, with Black skirting scribed all round the base.

#### **Electrics - see quote for full details**

18<sup>th</sup> edition fuse board LED downlighters White flush double sockets White light switches All electrics carried out by approved contractors, and tested with EIC.

Client Composite Garden Buildings Job Number 4w2w

Site 6420 x 3320 Annexe

## Proposed Mobile Home

#### ELEVATIONS

Client approval

Date :

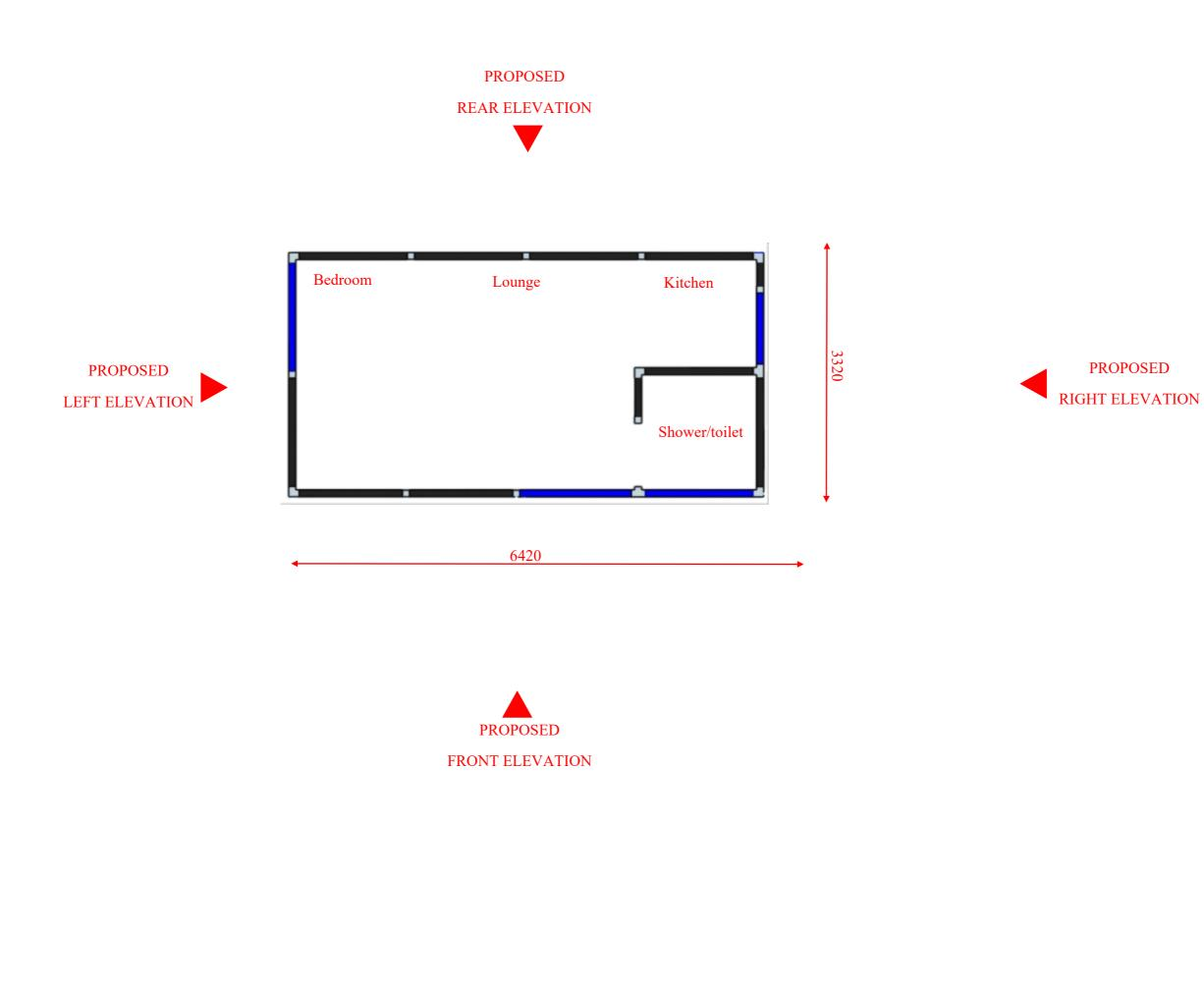
title



Scale	1to50	Dwg. Size	A3
Dwg. No.	4w2w/02/A	Date	08 / 2023
Dwg by	D Price		

4

5 CM



#### **MOBILE HOME SPECIFICATIONS**

#### <u>Roof</u>

Black EPDM on piece rubber roof Black Roof Trims / Black Fasias 100mm insulation between roof joists

Walls 70mm thick insulated COMPOSITE WOOD External Finish : Light Grey woodgrain Internal finish : Light Grey woodgrain

Corner Posts and Joiners Black outside / Black inside

Windows and Doors PVC u in Black woodgrain out/white inside Double Glazed : 4mm Toughened Low E glass/argon fill Black Cills Internal blinds within sealed units

<u>Floor</u> 43mm insulated chipboard sub floor Laminated finished floor TBC

### **Base Frame**

150x45mm C24 timber frame supported on concrete posts. Room raised off ground level by 200mm, with Black skirting scribed all round the base.

#### Electrics - see quote for full details 18<sup>th</sup> edition fuse board

LED downlighters White flush double sockets White light switches All electrics carried out by approved contractors, and tested with EIC.

Client Composite Garden Buildings Job Number 4w2w

Site address 6420 x 3320 Annexe

### Proposed Mobile Home

#### FLOOR PLAN

Client approval

title



Scale	1to50	Dwg. Size	A3
Dwg. No.	4w2w/03/A	Date	08 / 2023
Dwg by	D Price		


4

5 CM

Scale Bar ..... 0

1

2



6420

Scale Bar ..... 0 2 1 3

#### **MOBILE HOME SPECIFICATIONS**

#### <u>Roof</u>

Black EPDM on piece rubber roof Black Roof Trims / Black Fasias 100mm insulation between roof joists

#### Walls

70mm thick insulated COMPOSITE WOOD External Finish : Light Grey woodgrain Internal finish : Light Grey woodgrain

## Corner Posts and Joiners Black outside / Black inside

Windows and Doors PVC u in Black woodgrain out/white inside Double Glazed : 4mm Toughened Low E glass/argon fill Black Cills Internal blinds within sealed units

#### Floor

43mm insulated chipboard sub floor Laminated finished floor TBC

#### **Base Frame**

150x45mm C24 timber frame supported on concrete posts. Room raised off ground level by 200mm, with Black skirting scribed all round the base.

#### Electrics - see quote for full details 18th edition fuse board

LED downlighters White flush double sockets White light switches All electrics carried out by approved contractors, and tested with EIC.

Client Composite Garden Buildings Job Number 4w2w

Site 6420 x 3320 Annexe

#### Proposed Mobile Home

#### ROOF PLAN

Client approval

)ate

title



Scale	1to50	Dwg. Size	A3
Dwg. No.	4w2w/04/A	Date	08 / 2023
Dwg by	D Price		

4

5 CM